RECEIVED

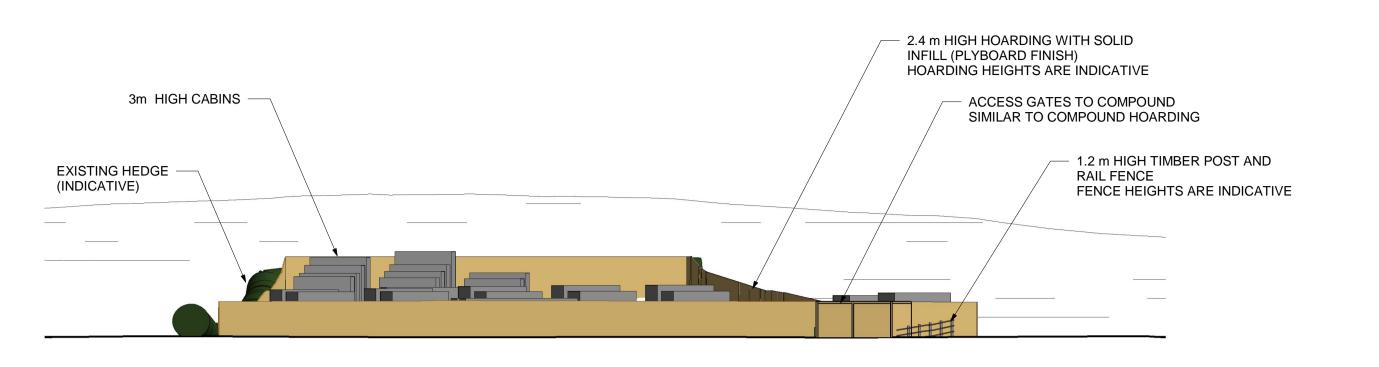
By Liv Rickman at 8:02 pm, Nov 12, 2023

This drawing should only be relied upon by the copyright holder. Pell Frischmann will not accept liability if this drawing is used for any purpose other than that for which it has been produced.

 Where this is an as-built drawing, it shall be based on Pell Frischmann's construction drawings with site changes as supplied and checked by the contractor. Pell Frischmann in no way accepts any liability for the accuracy of the information supplied by the contractor nor for any issues related to changes made on site.


NOTES

1. UNLESS NOTED OTHERWISE, ALL DIMENSIONS ARE IN MILLIMETRES AND ALL LEVELS ARE IN METRES ABOVE ORDNANCE SURVEY DATUM (NEWLYN).



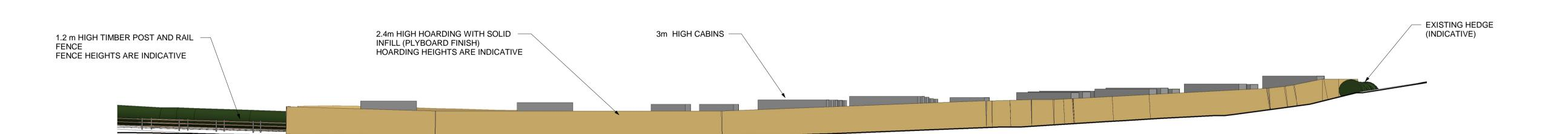
NORTH WEST ELEVATION

1:200



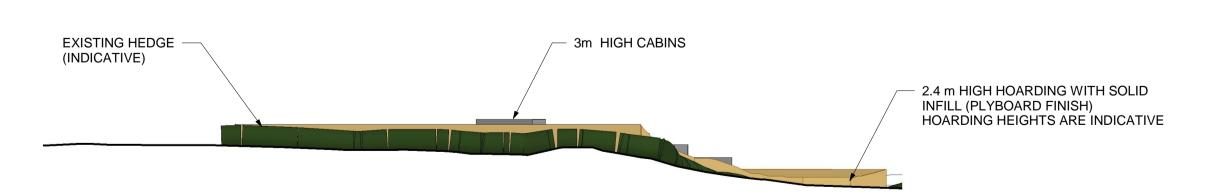
NORTH EAST ELEVATION

1:200



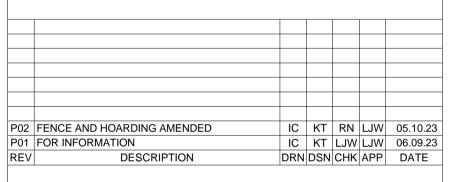
SOUTH WEST ELEVATION

1:200



SOUTH EAST ELEVATION

1:200



Pell Frischmann

BURRATOR HOUSE, PENINSULA PARK, RYDON LANE EX2 7NT Telephone +44 (0)1392 444 345 Email: pfexeter@pellfrischmann.com www.pellfrischmann.com





TRANT Engineering Ltd.
Head Office: Rushington House,
Rushington, Southampton
SO40 9LT
Telephone: (023) 8066 5544
E-Mail: Engineering@trant.co.uk
www.trant.co.uk

Project Status

OUTLINE DESIGN

ect

ISLES OF SCILLY CAPITAL DELIVERY PROGRAMME

Drawing Title ST MARY'S - WELFARE
COMPOUND - PROPOSED
ELEVATIONS

PLANNING DRAWING

Drawing Status

 FOR REVIEW AND COMMENT

 Name
 Date
 Status Code
 S3

 Drawn
 I. CERDAN
 05.10.23
 Scale AS SHOWN

 Designed
 K. THORNE
 05.10.23
 Scale AS SHOWN

 Eng Chk
 R. NEWELL
 05.10.23
 Revision
 P02

 Approved
 L. WARDELL
 05.10.23
 P02

4 0 Metres

107780-PEF-XX-500-D.DR-T-0004