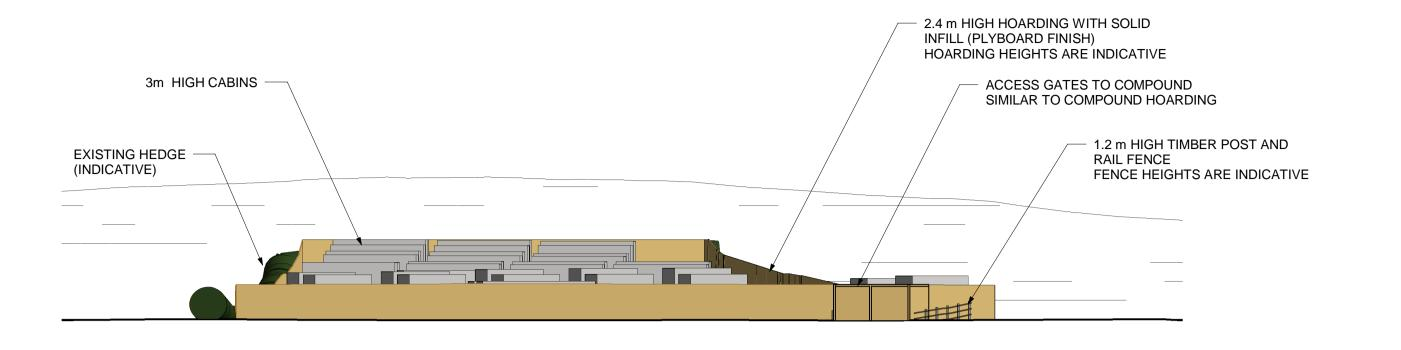

RECEIVED

By Liv Rickman at 9:56 am, Jun 27, 2024



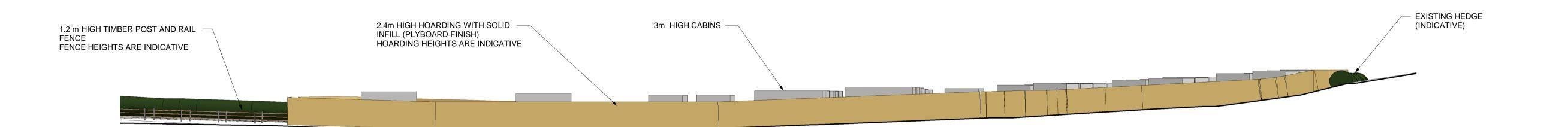
NORTH WEST ELEVATION

1:200



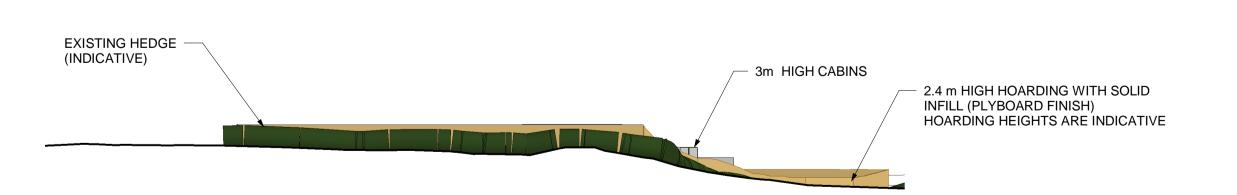
NORTH EAST ELEVATION

1:200



SOUTH WEST ELEVATION

1:200



SOUTH EAST ELEVATION

1:200

This drawing should only be relied upon by the copyright holder. Pell Frischmann will not accept liability if this drawing is used for any purpose other than that for which it has been produced.
 Where this is an as-built drawing, it shall be based on Pell Frischmann's construction drawings with site changes as supplied and checked by the contractor. Pell Frischmann in no way accepts any liability for the accuracy of the information supplied by the contractor nor for any issues related to changes made on site.

© Pell Frischmann

NOTES


1. UNLESS NOTED OTHERWISE, ALL DIMENSIONS ARE IN MILLIMETRES AND ALL LEVELS ARE IN METRES ABOVE ORDNANCE SURVEY DATUM (NEWLYN).

P03	ADDITIONAL BED UNITS ADDED	IC	KT	LJW	LJW	14.06.24
P02	FENCE AND HOARDING AMENDED	IC	KT	RN	LJW	05.10.23
P01	FOR INFORMATION	IC	KT	LJW	LJW	06.09.23
REV	DESCRIPTION	DRN	DSN	СНК	APP	DATE

Pell Frischmann

BURRATOR HOUSE, PENINSULA PARK, RYDON LANE EX2 7NT Telephone +44 (0)1392 444 345 Email: pfexeter@pellfrischmann.com www.pellfrischmann.com

South West Water



TRANT Engineering Ltd.
Head Office: Rushington House,
Rushington, Southampton SO40 9LT.

Telephone: (023) 8066 5544 E-Mail:
Engineering@trant.co.uk
www.trant.co.uk

Project Status

OUTLINE DESIGN

ISLES OF SCILLY CAPITAL DELIVERY PROGRAMME

Drawing Title ST MARY'S - WELFARE COMPOUND - PROPOSED ELEVATIONS PLANNING DRAWING

FOR REVIEW AND COMMENT

	Name	Date	Status Code S3				
awn	I. Cerdan	14.06.24					
signed	K. Thorne	14.06.24	Scale AS SHOWN				
g Chk	L. Wardell	14.06.24	Revision				
proved	L. Wardell	14.06.24	P03				

SCALE 1:200 @ A1 Drawing No. 107780-PEF-XX-500-DDR-T-0004