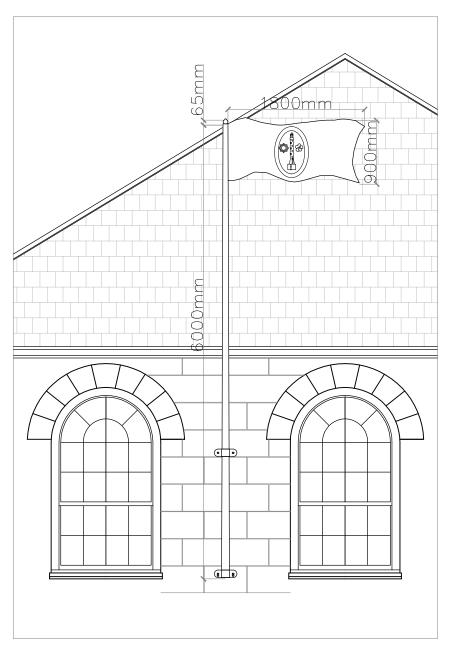
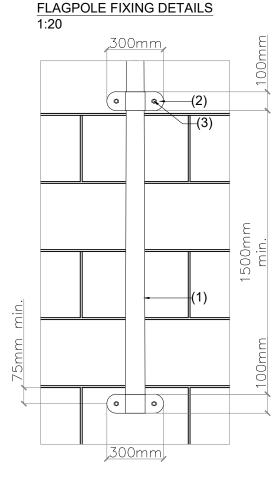
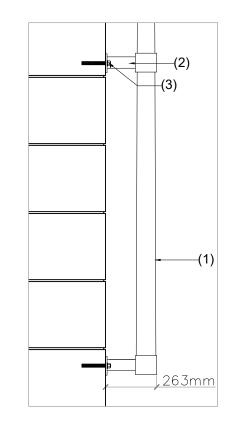
FLAGPOLE - ELEVATION VIEW 1:50



NOTE: The granite block spacing is diagrammatic and approximately to scale.



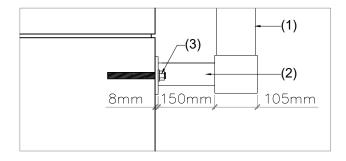


NOTES:

- (1) Heavy duty glassfibre and polyester resin flagpole. The 1500mm spacing between holding brackets may need to be increased slightly more than shown to ensure a minimum of 75mm edge distance can be maintained to the granite block edges.
- (2) Custom made galvanised steel holding brackets. 2nr brackets with 2nr fixings in each bracket (4nr fixings in total).
- (3) Stainless steel A4 (316) M12 Grade 8.8 threaded bar and washer with Rawl R-KEM II resin fixed through into the existing granite blocks.

FLAGPOLE FIXING DETAILS

1:10



This drawing is the copyright of Currie & Brown Ltd.

Check all dimensions on site prior to project commencement. This drawing must be read in conjunction with all other drawings, details and specifications issues. Discrepancies between this and other drawings, details and/or specifications must be referred to the issuer.

RECEIVED By Liv Rickman at 10:47 am, Sep 18, 2024

